BRANIFF WATER SOLUTIONS

ROAN RF HET 1.28 GPF Toilet Rough in 12"

Bowl: TZ2040A020.B Tank: 1

Tank: TQ1042L020.B

Features

- High efficiency toilet 1.28 GPF
- Robust side-mounted tank lever
- 1000 MAP highest recognized in the indusrty
- Best in class 3"flush valve
- Pre-installed tank to bowl bolts
- Dual-fed siphon jet flushing system
- Rough- in tanks models: 10"/ 12" (standard) 14"
- Also available in elongated or ADA models
- Build on the Braniff Whistler platform
- Two piece toilet



Specifications

Configuration	2 Piece Round Front Toilet			
Water consumption	1.28 gpf			
Average weight	66 lbs			
Average height	29 - 1/2"			
Water Surface	8 -1/4" x 7"			
MaP Test	1,000 g			
Rough - In	12"			
Fully glazed trapway	2"			

Certifications

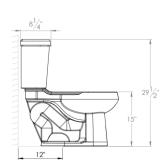
- ASME A112.19.2-2018/CSA B45.1-18.
- EPA WaterSense High Efficiency Toilet

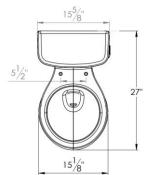


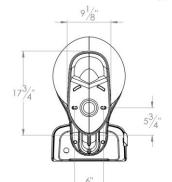


Warranty

- 10 years on Vitreous China
- 1 year on fittings
 - *Refer to the website for more details







*Drawing image just as a reference to show Toilet's measurements

Packaging details and other tank options

	Description	SKU	Weight (lb)	Length (in)	Width (in)	Height (in)	Pieces per pallet		
Bowl	RF	TZ2040A020.B	42	26-9/16"	16-1/8"	17-1/8"	18		
Tank	RI 10" LH	TQ1041L020.B	24	17-1/8"	9-13/16"	16-3/4"	30		
	RI 12" LH	TQ1042L020.B	26	16-3/4"	9-1/4"	16"	30		
	RI 12" RH	TQ1042R020.B	26	16-3/4"	9-1/4"	16"	30		
	RI 14" LH	TQ1043L020.B	31	16-1/8"	10-5/8"	16-1/8"	20		

*The dimensions indicated are nominal and may vary within the tolerance range ±5% in dimensions less than 8" and ±3% in dimensions greater than 8"





Customer Service Center: (855) 273-7001 (Toll Free) support@braniff.ws customerservice@braniff.ws

